


# Roadmap Webinar Q4 2024

LeanIX Product Team October 16, 2024

PUBLIC



### **Today's Team**



Hannah

Senior Product Success Manager



Daniel

Principal Product Success Manager



Sai

Product Manager Inventory



Andree

Principal Prod. Manager Reports & Diagrams



Shvetang

Product Manager Collaboration



Julia

Principal Prod. Manager Technology Discovery



Marvin

Head of Product Transformation & Assessment

### Housekeeping



A link to the **recording** will be sent to all registrants.



We love your **questions**! Please use the Q&A button at the bottom to share your questions and we will address them in a Q&A session at the end of the webinar.

### Disclaimer

#### Confidentiality

The content of this presentation is proprietary and confidential information of SAP LeanIX. It is not intended to be distributed to any third-party without the written consent of SAP LeanIX.

#### **Future Looking Statements**

This presentation is intended to outline our general product direction. It is intended for information purposes only and will not be incorporated into any contract. It is not a commitment to deliver any material, code or functionality, and should not be relied upon in making any purchasing decisions. The development, release and timing of any features or functionalities described for SAP LeanIX remain at the sole discretion of SAP LeanIX.

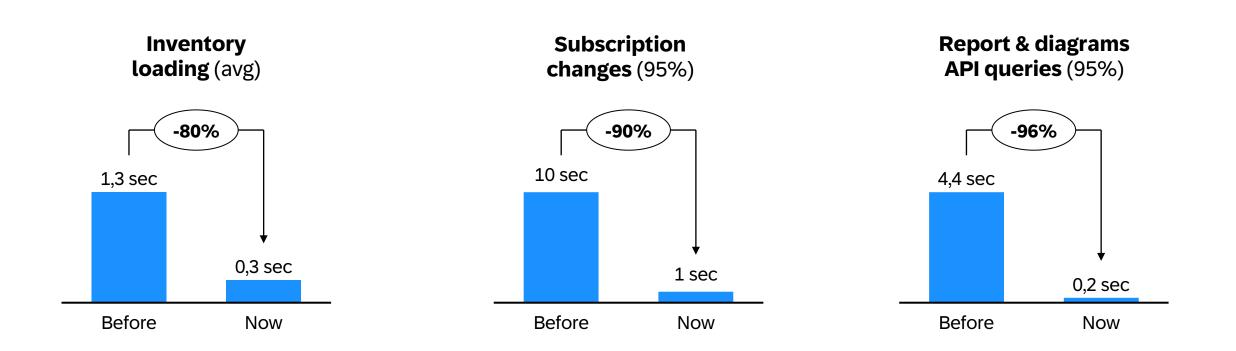
### Same same, but different

SAP LeanIX Full view ~ Dashboard Inventory Reports Diagrams Collaboration Search	th for Fact Sheet Q 💎 辩 🕐 🔮
SAP Analytics Cloud       97%         Application    SAP Analytics Cloud solution combines BI, augmented and predictive analytics, and plShow More	REFERENCE CATALOG
Fact Sheet Details Subscriptions Comments To-Dos Resources Transformations Metrics Surveys Last Update (2	2 days ago)
✓ Information 98%	AC Management Cloud
Name & Description       Name:       SAP Analytics Cloud         Description:       SAP Analytics Cloud solution combines BI, augmented and predictive analytics, and planning capabilitiesShow N	More
Relations Explorer A SAP Analytic 7 Business Context 2 Business Capabilities 7 Data Objects 8 Provided Interfaces Provider P SAP	5
Lifecycle Plan Phase in Active Phase out 30/06/2020 01/07/2020 01/01/2021 01/01/2030	
2019 2020 2021 2022 2023 2024	

### Product Strategy Outlook

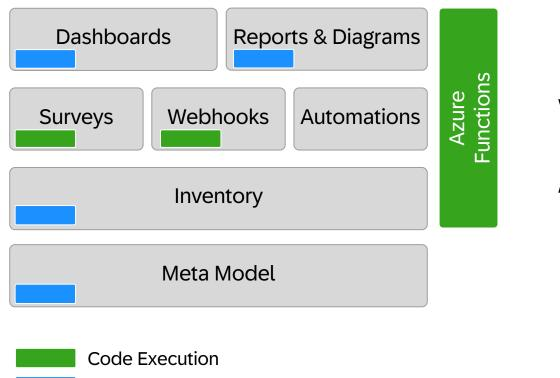
	Focus Use Cases	New Capabilities	Improve Capabilities	Invest
Agnostic	<ul><li>Cost management</li><li>Product architecture</li></ul>	<ul> <li>Managed code execution for calculations &amp; custom actions</li> </ul>	<ul> <li>Agile tracking integrations (e.g. Jira)</li> </ul>	<b>70%</b>
		<ul> <li>AI-assisted data quality &amp; architecture insights</li> </ul>	• Portal	
SAP	<ul><li>Clean core</li><li>Data architecture</li></ul>	<ul> <li>SAP extension discovery (BTP and on-Stack)</li> </ul>	<ul> <li>SAP Signavio integration (esp. variants, hierarchy) &amp; SAP Cloud ALM</li> </ul>	<b>30%</b>

### Substantial performance improvements in key areas



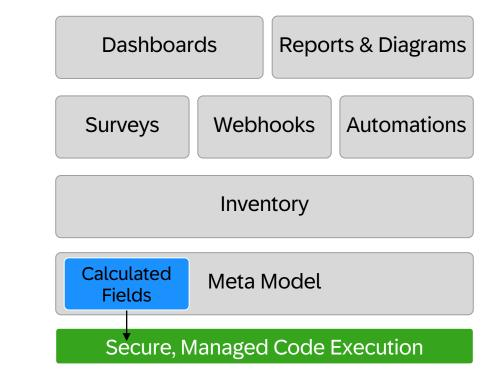
### Managed code-execution for calculated fields and custom actions

#### Today: Scattered



Calculations

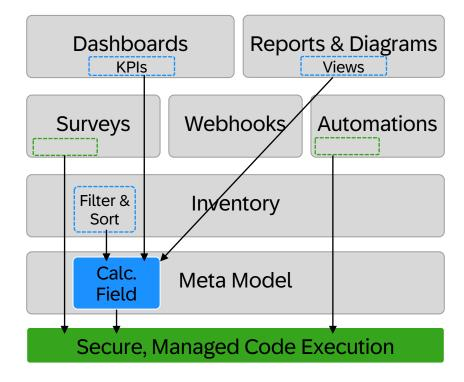
#### Future: Streamlined



### Managed code-execution for calculated fields and custom actions

- Secure, managed code execution
- **Flexible** definition of calculations using simple code (JavaScript)
- **Extensibility** of predefined calculations by adapting code
- Stored on fact sheet fields
- Consistent usage across inventory, dashboards, reports & diagrams

#### Future: Streamlined

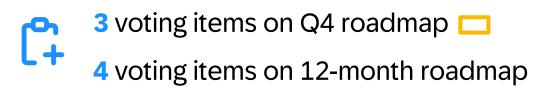


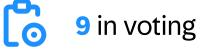
### Reliable delivery on top 20 roadmap voting items in 2024

	Versioning of Diagrams	ON ROADMAP	688
	Inventory: Configure calculated fields		574
>	[INT] Search Service: Take over /suggestions endpoint	ON ROADMAP	411
	Configurable Fact Sheet Creation Form (CFSCF)	ON ROADMAP	356 ————
	Inventory: Improved management of resources on Fact Sheets		350 ————
>	Fact Sheets: Manage Permissions follow up	ON ROADMAP	312 ————
	[HIC] Diagrams: Configurable shape libraries for Fact Sheet types	RELEASED 🎉	306 ————
	Inventory: Extend table view to attributes on related Fact Sheet types	IN VOTING	265
	Filter by dates and numeric fields	ON ROADMAP	206 ———
	Custom Report: Visualize for LeanIX meta model dynamically in the workspace.		195 ———
•	ArchiMate shape set linked to Fact Sheet types	RELEASED 🎉	189 ———
	Diagrams: Comment on and mention other users in diagrams		186 ———
	Improved Survey Management with Granular Permissions	ON ROADMAP	179 ———
	Trigger Automation on Fact Sheet field changes		170 ———
	Set field as Automation action		162 ———
	Filtering in Data Flow on Interface or Data Object Properties		160 ———
	'Full Permission' Allows Non-Admin Users E2E Access to Survey Editor	RELEASED 🎉	155 ———
	Fact Sheets: Improved visualization of all relations on a Fact Sheet		154 ———
	[HIC] Presentations	RELEASED 🎉	149 ———
	Landscape: Introduce drilldown	ON ROADMAP	144 —



4 voting items released





	Q Inventory	Reports & Diagrams	Adoption & Collaboration	Application     Discovery	├     Technology       □     Discovery <sup>1</sup>	/   Transformation & Assessment <sup>2</sup>				
Q3 2024	<ul> <li>Revised filter management with search for filters using attribute names</li> <li>Early adopter for use case focus and OR operator in inventory</li> <li>Improved accessibility for table view in the inventory</li> </ul>	<ul> <li>Configurable shape libraries as default for diagrams (e.g., ArchiMate)</li> <li>Further improved report &amp; diagram performance</li> <li>Change the content in diagram drill-down containers</li> </ul>	<ul> <li>Fields on relations availability in surveys</li> <li>Onboarding guidance for enterprise architects &amp; application owners</li> <li>Technical improvement in portals increase performance and set foundation for future innovation</li> </ul>	<ul> <li>New Zscaler integration (SaaS discovery)</li> <li>Additional data on SaaS discoveries (e.g., usage)</li> <li>Collibra integration: Sync of hierarchies and assets to existing fact sheets</li> </ul>	<ul> <li>Convergence of the individual reference catalogs into one</li> <li>ServiceNow integration offering AI-generated context and suggestions for field mappings</li> </ul>	<ul> <li>Best practice mappings of SAP Signavio data as default configuration</li> <li>Reference business architecture with report- style selection of business capabilities</li> <li>Configuration of smart transformation templates</li> </ul>				
24	<ul> <li>Use-case focus: Reduce the workspace content to what's relevant to a selected use case</li> </ul>	<ul> <li>Better visibility and traceability of changes in diagrams through a version history</li> </ul>	<ul> <li>Enhanced survey insights UI to support voting in surveys in the future</li> </ul>	<ul> <li>Inventory builder:</li> <li>Streamline setup of new workspaces and enrich data quality of existing</li> </ul>	<ul> <li>Base information of all catalog items available with Application Portfolio Management</li> </ul>	<ul> <li>Show transformations of fact sheet details to increase transparency of upcoming changes</li> </ul>				
Q4 202	• Increased data quality through inventory insights and mandatory subscriber in the fact sheet creation form	<ul> <li>Templates with SAP BTP solution diagrams</li> <li>Navigation optimization for Collections</li> </ul>	• Query a workspace through MS Teams for information on fact sheets, their hierarchy, subscribers, etc.	<ul> <li>workspaces</li> <li>Prioritization of items in the SaaS discovery inbox by importance</li> </ul>	<ul> <li>Prioritization of items in the SaaS discovery inbox by importance</li> </ul>	Prioritization of items in the SaaS discovery inbox by importance	for • Prioritization of items in the SaaS discovery	uery a workspace       • Prioritization of items         nrough MS Teams for       • Prioritization of items         formation on fact       in the SaaS discovery         neets, their hierarchy,       inbox by importance         Jbscribers, etc.       • Automatic discovery of	<ul> <li>Technology discovery for self-built software (tech stack, SBOM, microservices) and out-of-the-box GitHub Enterprise integration for</li> </ul>	and real-time view on the
	• More sorting & filtering capability: Extension of filtering features in inventory to include OR operator and sort by more column types	<ul> <li>Continuation of the report performance improvements</li> </ul>	<ul> <li>Al copilot and architecture decisions releases to early adopters</li> </ul>	SAP BTP services	<ul> <li>microservice discovery</li> <li>Sync of vendor lifecycle data from the catalog into a separate field than the fact sheet lifecycle for obsolescence risk reporting</li> </ul>	SAP Signavio integration				
	PUBLIC					12				

### Increased data quality

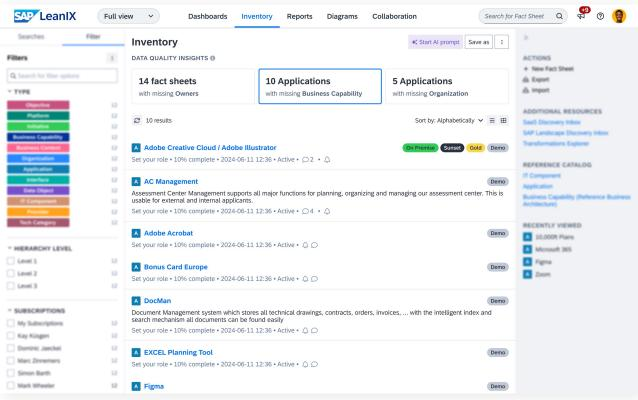
### Why

- Data quality is essential in ensuring trust in workspace data and any analysis or insights
- Complexity grows rapidly with the number of fact sheets and workspace size

### Key functionality

- Mandatory subscriptions when creating new fact sheets
- Identifying gaps in important attributes (e.g. missing responsible, relationships etc.)

- Enriched data quality from the beginning
- Guidance in achieving a well-maintained
   PUBLIC Workspace



	Reports & Diagrams	Adoption & Collaboration	Application     Discovery	├ Technology □ □ Discovery <sup>1</sup>	/   \Transformation & Assessment <sup>2</sup>
<ul> <li>Revised filter management with search for filters using attribute names</li> <li>Early adopter for use case focus and OR operator in inventory</li> <li>Improved accessibility for table view in the inventory</li> </ul>	<ul> <li>Configurable shape libraries as default for diagrams (e.g., ArchiMate)</li> <li>Further improved report &amp; diagram performance</li> <li>Change the content in diagram drill-down containers</li> </ul>	<ul> <li>Fields on relations availability in surveys</li> <li>Onboarding guidance for enterprise architects &amp; application owners</li> <li>Technical improvement in portals increase performance and set foundation for future innovation</li> </ul>	<ul> <li>New Zscaler integration (SaaS discovery)</li> <li>Additional data on SaaS discoveries (e.g., usage)</li> <li>Collibra integration: Sync of hierarchies and assets to existing fact sheets</li> </ul>	<ul> <li>Convergence of the individual reference catalogs into one</li> <li>ServiceNow integration offering Al-generated context and suggestions for field mappings</li> </ul>	<ul> <li>Best practice mappings of SAP Signavio data as default configuration</li> <li>Reference business architecture with report- style selection of business capabilities</li> <li>Configuration of smart transformation templates</li> </ul>
<ul> <li>Use-case focus: Reduce the workspace content to what's relevant to a selected use case</li> <li>Increased data quality through inventory insights and mandatory subscriber in the fact sheet creation form</li> <li>More sorting &amp; filtering capability: Extension of filtering features in inventory to include OR operator and sort by more column types</li> </ul>	<ul> <li>Better visibility and traceability of changes in diagrams through a version history</li> <li>Templates with SAP BTP solution diagrams</li> <li>Navigation optimization for Collections</li> <li>Continuation of the report performance improvements</li> </ul>	<ul> <li>Enhanced survey insights UI to support voting in surveys in the future</li> <li>Query a workspace through MS Teams for information on fact sheets, their hierarchy, subscribers, etc.</li> <li>Al copilot and architecture decisions releases to early adopters</li> </ul>	<ul> <li>Prioritization of items in the SaaS discovery inbox by importance</li> <li>Automatic discovery of SAP BTP services</li> </ul>	<ul> <li>Base information of all catalog items available with Application Portfolio Management</li> <li>Technology discovery for self-built software (tech stack, SBOM, microservices) and out-of-the-box GitHub Enterprise integration for microservice discovery</li> <li>Sync of vendor lifecycle data from the catalog into a separate field than the fact sheet lifecycle for obsolescence risk reporting</li> </ul>	<ul> <li>Show transformations of fact sheet details to increase transparency of upcoming changes</li> <li>Transformation executive dashboard to provide a comprehensive and real-time view on the landscape</li> <li>Better support of the process hierarchy management through the SAP Signavio integration</li> </ul>

1.2 Available in workspaces with SAP LeanIX Technology Risk & Compliance (formerly TRM) 2) SAP LeanIX Architecture & Road Map Planning (formerly BTM)

### Versioning of diagrams

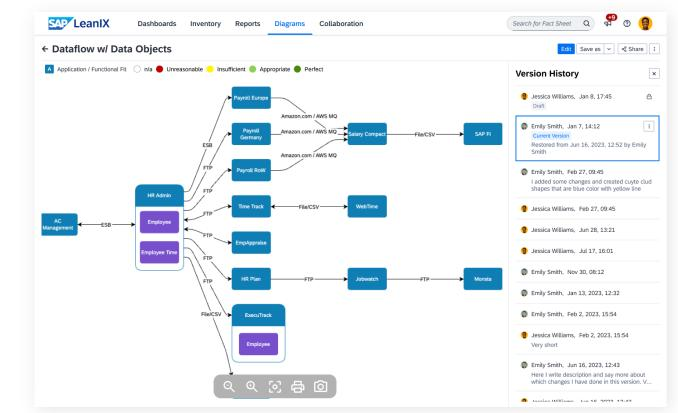
### Why

• Circumstances require access to previous versions of a diagram (e.g., compliance or accidentally saved changes)

#### Key functionality

- Save diagrams with a version note
- Diagram versions accessible in a history
- Restoring previous versions of a diagram

- Better visibility and traceability of changes in diagrams
- Avoiding and resolving version conflicts when working collaboratively



		Reports &	Adoption & Collaboration	Application     Discovery	├ Technology □  Discovery¹	/   \Transformation & Assessment <sup>2</sup>
Q3 2024	<ul> <li>Revised filter</li> <li>management with search for filters using attribute names</li> <li>Early adopter for use case focus and OR operator in inventory</li> <li>Improved accessibility for table view in the inventory</li> </ul>	<ul> <li>Configurable shape libraries as default for diagrams (e.g., ArchiMate)</li> <li>Further improved report &amp; diagram performance</li> <li>Change the content in diagram drill-down containers</li> </ul>	<ul> <li>Fields on relations availability in surveys</li> <li>Onboarding guidance for enterprise architects &amp; application owners</li> <li>Technical improvement in portals increase performance and set foundation for future innovation</li> </ul>	<ul> <li>New Zscaler integration (SaaS discovery)</li> <li>Additional data on SaaS discoveries (e.g., usage)</li> <li>Collibra integration: Sync of hierarchies and assets to existing fact sheets</li> </ul>	Convergence of the individual <b>reference</b> catalogs into one ServiceNow integration offering Al-generated context and <b>suggestions</b> for field mappings	<ul> <li>Best practice mappings of SAP Signavio data as default configuration</li> <li>Reference business architecture with report- style selection of business capabilities</li> <li>Configuration of smart transformation templates</li> </ul>
2024	<b>Use-case focus</b> : Reduce the workspace content to what's relevant to a selected use case	<ul> <li>Better visibility and traceability of changes in diagrams through a version history</li> </ul>	• Enhanced survey insights UI to support voting in surveys in the future	Inventory builder:     Streamline setup of new     workspaces and enrich     data quality of existing	<b>Base information of all</b> <b>catalog items</b> available with Application Portfolio Management	<ul> <li>Show transformations on fact sheet details to increase transparency of upcoming changes</li> </ul>
Q4 2	<ul> <li>Increased data</li> <li>quality through inventory insights and mandatory subscriber in the fact sheet creation form</li> <li>More sorting &amp; filtering capability: Extension of filtering features in inventory to include OR operator and sort by more column types</li> </ul>	<ul> <li>Templates with SAP BTP solution diagrams</li> <li>Navigation optimization for Collections</li> <li>Continuation of the report performance improvements</li> </ul>	<ul> <li>Query a workspace through MS Teams for information on fact sheets, their hierarchy, subscribers, etc.</li> <li>Al copilot and architecture decisions releases to early adopters</li> </ul>	<ul> <li>workspaces</li> <li>Prioritization of items in the SaaS discovery inbox by importance</li> <li>Automatic discovery of SAP BTP services</li> </ul>	<ul> <li>Technology discovery for self-built software (tech stack, SBOM, microservices) and out-of-the-box <b>GitHub</b></li> <li><b>Enterprise integration</b> for microservice discovery</li> <li>Sync of <b>vendor lifecycle</b> <b>data</b> from the catalog into a separate field than the fact sheet lifecycle for obsolescence risk reporting</li> </ul>	<ul> <li>Transformation executive dashboard to provide a comprehensive and real-time view on the landscape</li> <li>Better support of the process hierarchy management through the SAP Signavio integration</li> </ul>

PUBLIC

### Architecture decisions will be released to early adopters in October<sup>1</sup>

#### Why

- Architecture review board (ARB) processes until now not easily steerable through SAP LeanIX
- External decision management (e.g., in SharePoint or Confluence) cannot leverage workspace data

#### Key functionality

- Advanced text editing capabilities on architecture decisions
- Reference to fact sheets and users with ease

- Avoid tool switch when capturing architecture decisions
- Build a base for AI architecture recommendations
   based on decisions captured

	Dashboards Inven	tory Reports Diagrams Co	llaboration	Search for fact shee	
D-DOS	Manage D	ecisions			+ Create Decision 🗸
Assigned To Me					
Created By Me	Search by title	Creators $\checkmark$	Status 🗸		
URVEYS	• Total		ßearch		
Assigned To Me	4		Draft  Proposed		
Manage Surveys	Title		Accepted	Creator	Last Updated
RCHITECTURE DECISI	ADR-4 - Use F	I-CA instead of FI-AR	Rejected     Draft	Alex Memus	2024-10-14 11:16:33
Manage Decisions		ServiceNow tenant	Draft	🚳 Alex Memus	2024-10-14 11:15:44
Manage Templates	ADR-2 - Use o	fiCertis	Proposed	Alex Memus	2024-10-14 11:15:12
	ADR-1 - Enabl	e Decisions in Workspace	Accepted	Alex Memus	2024-10-14 11:14:52
	CADI	ADR-1 - Enable Decisions ir			Accepted > Due: 2024 / 10 / 18
		Requested IT Component Select ~			
		Demuester			
		Requestor Select ~ Solution Architect			
		Select v Solution Architect Select v			
		Select ~ Solution Architect		essica Williams 🥑 Jessica Williams	Sessica Williams v

### Improved user experience for survey insights

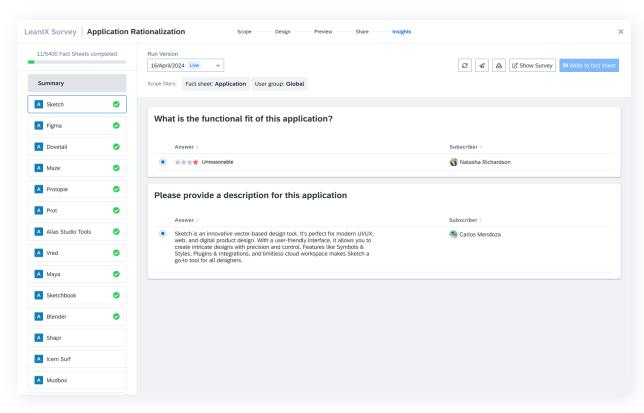
#### Why

• The current survey interface has limitations for understanding survey performance and analyze responses at the detailed fact sheet level

#### Key functionality

- Select a specific survey run to deep-dive, see the applied scoping filters
- Navigate between fact sheets and see answers for each question

- Easier to consume survey results at all levels
- Prepares the interface for the upcoming 'voting surveys' feature



	Q Inventory	Reports &	Adoption & Collaboration	Application     Discovery	├     Technology       □     Discovery <sup>1</sup>	/ Transformation &       / Assessment <sup>2</sup>
Q3 2024	<ul> <li>Revised filter</li> <li>management with search</li> <li>for filters using</li> <li>attribute names</li> <li>Early adopter for use</li> <li>case focus and OR</li> <li>operator in inventory</li> <li>Improved accessibility</li> <li>for table view in the</li> <li>inventory</li> </ul>	<ul> <li>Configurable shape libraries as default for diagrams (e.g., ArchiMate)</li> <li>Further improved report &amp; diagram performance</li> <li>Change the content in diagram drill-down containers</li> </ul>	<ul> <li>Fields on relations availability in surveys</li> <li>Onboarding guidance for enterprise architects &amp; application owners</li> <li>Technical improvement in portals increase performance and set foundation for future innovation</li> </ul>	<ul> <li>New Zscaler integration (SaaS discovery)</li> <li>Additional data on SaaS discoveries (e.g., usage)</li> <li>Collibra integration: Sync of hierarchies and assets to existing fact sheets</li> </ul>	<ul> <li>Convergence of the individual reference catalogs into one</li> <li>ServiceNow integration offering Al-generated context and suggestions for field mappings</li> </ul>	<ul> <li>Best practice mappings of SAP Signavio data as default configuration</li> <li>Reference business architecture with report- style selection of business capabilities</li> <li>Configuration of smart transformation templates</li> </ul>
Q4 2024	<ul> <li>Use-case focus: Reduce the workspace content to what's relevant to a selected use case</li> <li>Increased data quality through inventory insights and mandatory subscriber in the fact sheet creation form</li> <li>More sorting &amp; filtering capability: Extension of filtering features in inventory to include OR operator and sort by more column types</li> </ul>	<ul> <li>Better visibility and traceability of changes in diagrams through a version history</li> <li>Templates with SAP BTP solution diagrams</li> <li>Navigation optimization for Collections</li> <li>Continuation of the report performance improvements</li> </ul>	<ul> <li>Enhanced survey insights UI to support voting in surveys in the future</li> <li>Query a workspace through MS Teams for information on fact sheets, their hierarchy, subscribers, etc.</li> <li>Al copilot and architecture decisions releases to early adopters</li> </ul>	<ul> <li>Inventory builder: Streamline setup of new workspaces and enrich data quality of existing workspaces</li> <li>Prioritization of items in the SaaS discovery inbox by importance</li> <li>Automatic discovery of SAP BTP services</li> </ul>	<ul> <li>Base information of all catalog items available with Application Portfolio Management</li> <li>Technology discovery for self-built software (tech stack, SBOM, microservices) and out-of-the-box GitHub Enterprise integration for microservice discovery</li> <li>Sync of vendor lifecycle data from the catalog into a separate field than the fact sheet lifecycle for obsolescence risk reporting</li> </ul>	<ul> <li>Show transformations on fact sheet details to increase transparency of upcoming changes</li> <li>Transformation executive dashboard to provide a comprehensive and real-time view on the landscape</li> <li>Better support of the process hierarchy management through the SAP Signavio integration</li> </ul>

#### PUBLIC

1.2 Available in workspaces with SAP LeanIX Technology Risk & Compliance (formerly TRM) 2) SAP LeanIX Architecture & Road Map Planning (formerly BTM)

### **Prioritization in SaaS discovery inbox**

### Why

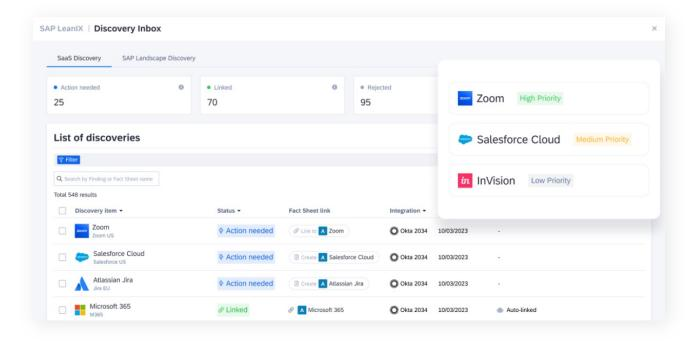
• Discovery inboxes with many identified SaaS items require more data points to inform prioritization

#### Key functionality

- Automated prioritization assigning priority levels to discovered SaaS (high, medium, low)
- Priority scoring
- Manually and automatically prioritization
   triggering

#### Benefits

• Better understand the relevancy of discovered SaaS to the organization



	Q Inventory	Reports & Diagrams	Adoption & Collaboration	Application     Discovery	├     Technology       □     □       Discovery <sup>1</sup>	<b>Transformation &amp;</b> Assessment <sup>2</sup>
Q3 2024	<ul> <li>Revised filter management with search for filters using attribute names</li> <li>Early adopter for use case focus and OR operator in inventory</li> <li>Improved accessibility for table view in the inventory</li> </ul>	<ul> <li>Configurable shape libraries as default for diagrams (e.g., ArchiMate)</li> <li>Further improved report &amp; diagram performance</li> <li>Change the content in diagram drill-down containers</li> </ul>	<ul> <li>Fields on relations availability in surveys</li> <li>Onboarding guidance for enterprise architects &amp; application owners</li> <li>Technical improvement in portals increase performance and set foundation for future innovation</li> </ul>	<ul> <li>New Zscaler integration (SaaS discovery)</li> <li>Additional data on SaaS discoveries (e.g., usage)</li> <li>SAP Landscape disco- very for on-premise</li> <li>Collibra integration: Sync of hierarchies and assets to existing fact sheets</li> </ul>	<ul> <li>Convergence of the individual reference catalogs into one</li> <li>ServiceNow integration offering AI-generated context and suggestions for field mappings</li> </ul>	<ul> <li>Best practice mappings of SAP Signavio data as default configuration</li> <li>Reference business architecture with report- style selection of business capabilities</li> <li>Configuration of smart transformation templates</li> </ul>
Q4 2024	<ul> <li>Use-case focus: Reduce the workspace content to what's relevant to a selected use case</li> <li>Increased data quality through inventory insights and mandatory subscriber in the fact sheet creation form</li> <li>More sorting &amp; filtering capability: Extension of filtering features in inventory to include OR operator and sort by more column types</li> </ul>	<ul> <li>Better visibility and traceability of changes in diagrams through a version history</li> <li>Templates with SAP BTP solution diagrams</li> <li>Navigation optimization for Collections</li> <li>Continuation of the report performance improvements</li> </ul>	<ul> <li>Enhanced survey insights UI to support voting in surveys in the future</li> <li>Query a workspace through MS Teams for information on fact sheets, their hierarchy, subscribers, etc.</li> <li>Al copilot and architecture decisions releases to early adopters</li> </ul>	<ul> <li>Inventory builder: Streamline setup of new workspaces and enrich data quality of existing workspaces</li> <li>Prioritization of items in the SaaS discovery inbox by importance</li> <li>Automatic discovery of SAP BTP services</li> </ul>	<ul> <li>Base information of all catalog items available with Application Portfolio Management</li> <li>Technology discovery for self-built software (tech stack, SBOM, microservices) and out-of-the-box GitHub Enterprise integration for microservice discovery</li> <li>Sync of vendor lifecycle data from the catalog into a separate field than the fact sheet lifecycle for obsolescence risk reporting</li> </ul>	<ul> <li>Show transformations on fact sheet details to increase transparency of upcoming changes</li> <li>Transformation executive dashboard to provide a comprehensive and real-time view on the landscape</li> <li>Better support of the process hierarchy management through the SAP Signavio integration</li> </ul>
		IX Technology Risk & Compliance (former)	y TRM) 2) SAP LeanIX Architecture & Road	d Map Planning (formerly BTM)		21

### Manage vendor lifecycle separately

#### Why

- Need to manage the internal lifecycle next to vendor lifecycle risk information from the catalog
- Fact sheet owners should face consistent behavior in lifecycle field management

#### Key functionality

- New read-only vendor lifecycle fields on ITC fact sheet level incl. overwriting capability to store extended custom lifecycles
- Obsolescence aggregated risk reporting takes
   both lifecycles into account

#### Benefits

 Transparently plan when to phase out assets while keeping stakeholders aware of the vendor's end of support

✓ Information 53%	6			
Name, Type & Description	Name: Release: Subtype: Description:	ABAP Platform 2020 Software SAP ABAP Platform is a complete applicati	on development and runtime platform. It provides Show more	
Provider (1)	Who is the Provider o	f this IT Component?		
	P SAP			
Lifecycle	Internal Lifecyc Define how this i organization. Plan YYYY-MM-DD under considerat Phase In 2020-12-15 testing and imple Active 2021-03-15 Live and part of t Phase Out 2025-03-15 agreed to be ren End of Life 2025-06-15 decommissioned	T component planned to being used in your inon or evaluation ementation he portfolio noved	Vendor Lifecycle         Vendor provided support dates for your IT components         Active (Vendor)         2020-10-07         Reference catalog information on support and production readeness         Data of Life (Vendor)         2025-12-31         Reference catalog information on retirement date         Dum End of Life (Vendor)         yyyy-mm-dd         In case you have a deviating end of support date         Provide information on e.g. your support agreement with the venot third-party provider	lor or
			Cancel Save & Next	Sav

		Reports &	Adoption & Collaboration	Application     Discovery	├     Technology       □     Discovery <sup>1</sup>	/   \Transformation & Assessment <sup>2</sup>
Q3 2024	<ul> <li>Revised filter management with search for filters using attribute names</li> <li>Early adopter for use case focus and OR operator in inventory</li> <li>Improved accessibility for table view in the inventory</li> </ul>	<ul> <li>Configurable shape libraries as default for diagrams (e.g., ArchiMate)</li> <li>Further improved report &amp; diagram performance</li> <li>Change the content in diagram drill-down containers</li> </ul>	<ul> <li>Fields on relations availability in surveys</li> <li>Onboarding guidance for enterprise architects &amp; application owners</li> <li>Technical improvement in portals increase performance and set foundation for future innovation</li> </ul>	<ul> <li>New Zscaler integration (SaaS discovery)</li> <li>Additional data on SaaS discoveries (e.g., usage)</li> <li>SAP Landscape disco- very for on-premise</li> <li>Collibra integration: Sync of hierarchies and assets to existing fact sheets</li> </ul>	<ul> <li>Convergence of the individual reference catalogs into one</li> <li>ServiceNow integration offering Al-generated context and suggestions for field mappings</li> </ul>	<ul> <li>Best practice mappings of SAP Signavio data as default configuration</li> <li>Reference business architecture with report- style selection of business capabilities</li> <li>Configuration of smart transformation templates</li> </ul>
Q4 2024	<ul> <li>Use-case focus: Reduce the workspace content to what's relevant to a selected use case</li> <li>Increased data quality through inventory insights and mandatory subscriber in the fact sheet creation form</li> <li>More sorting &amp; filtering capability: Extension of filtering features in inventory to include OR operator and sort by more column types</li> </ul>	<ul> <li>Better visibility and traceability of changes in diagrams through a version history</li> <li>Templates with SAP BTP solution diagrams</li> <li>Navigation optimization for Collections</li> <li>Continuation of the report performance improvements</li> </ul>	<ul> <li>Enhanced survey insights UI to support voting in surveys in the future</li> <li>Query a workspace through MS Teams for information on fact sheets, their hierarchy, subscribers, etc.</li> <li>Al copilot and architecture decisions releases to early adopters</li> </ul>	<ul> <li>Prioritization of items in the SaaS discovery inbox by importance</li> <li>Automatic discovery of SAP BTP services</li> </ul>	<ul> <li>Base information of all catalog items available with Application Portfolio Management</li> <li>Technology discovery for self-built software (tech stack, SBOM, microservices) and out-of-the-box GitHub Enterprise integration for microservice discovery</li> <li>Sync of vendor lifecycle data from the catalog into a separate field than the fact sheet lifecycle for obsolescence risk reporting</li> </ul>	<ul> <li>Show transformations on fact sheet details to increase transparency of upcoming changes</li> <li>Transformation executive dashboard to provide a comprehensive and real-time view on the landscape</li> <li>Better support of the process hierarchy management through the SAP Signavio integration</li> </ul>
		IX Technology Risk & Compliance (formerl	y TRM) 2) SAP LeanIX Architecture & Road	I Map Planning (formerly BTM)		23

### Transformations on the fact sheet details page

#### Why

- Dedicated tab not understood as an overview of the transformations a fact sheet undergoes
- Users struggle to see if a change has been modeled via a transformation

#### Key functionality

• Each fact sheet section showing transformation changes offering an organized view

- See the necessary context to understand the status of your applications and make informed decisions
- Increased adoption of transformation and make transformations transparent to everyone

AC Management Cloud is an application cor	lobal Demo Edit	ud and Demo catego Show More	Check Metrics		nsible 🗸 🕂 🗖 : it Update (2 days ago)	>> REFERENCE CATALOG <pre>     SaaS Catalog TO-DO </pre> TO-DO
Sourcing 10%						MANDATORY RELATIONS
IT Components (23) * Which services, software & hardware (e.g. Q. Search for related Fact Sheets	_	s this Application using? Status 🗸			≡ ¢0	Organizations Data Object Consumed Interfaces MANDATORY SUBSCRIPTION
Fact Sheet 🔺		Active From • Active Until • Obse	l. Risk Status 👻	Technical Fit 👻	Service Level	Responsible
Adobe Application Hosting	Scheduled Change	Cloud Transformation 2025	dressed	Inappropriate	7	MANDATORY TAG GROUPS
Adobe Systems Adobe Acrobat P		Relation to be replaced This relation will be replaced by Adobe Application Hosting 5.6 on 24.06.2024.	dressed	Inappropriate	4	Difficulty
Adobe Systems Adobe Photoshop		More details		Fully Appropriate	6	A AC Management Cloud
Dell PowerEdge T110 T110		15.12.2015 19.10.2028 Risk	Accepted	Adequate	5	AC Management Cloud / Add     Improve Operational Efficience
Gainsight Gainsight CS		Risk	Addressed			Business / Customer Service     Cloud Migration 2023
Google / GCP App Engine		Cloud Transformation 2025		Adequate	5	Cloud Wigration 2023
Microsoft .NET Framework 1.1	Scheduled Change	This relation will be removed on 24.06.2024 More details		-		LINKED DIAGRAMS Business Capability Map
LeanIX GmbH Application Hosting	Upcoming Change	01.02.2025				
MailSnake Application Hosting	Upcoming Change	15.06.2025		-	-	
Data Management 100%		Upcoming Relation This relation will be created on 15.06.2025.				
Data Objects (2) Which Data Objects are created, modified	or required by this Ap	More details				
Fact Sheet		Active From  Active Until  Usa	· -	Description		

### Q4 2024 roadmap is live on **roadmap.leanix.net**

🖉 ON ROADMAP 🛛 🗟 IN PROGRESS 🛛 🐣 EARLY ADOP	PTER 🖋 RELEASED 👔 VOTING	
	Q4 2024	
Meta model configuration: Detailed	Reference catalog: Base information of catalog items available in Application	Integrations: Webhooks OAuth2
	Kee Fact Bart	
Inventory: Scan files for fact sheet and $$A_{\!\!\!}$ o relations	Reference catalog: Filter business A. o	SaaS Discovery: Discover total active users A, o
Z'LCONIX Torrant transplate Torrant States plate Torrant States plate Torrant States plate Torrant States plate Torrant States plate Torrant States plate Torrant States plates Torrant States plates plates Torrant States plates Torrant States plates	Providence Cange Balance Cange      Providence Cange Balance      Providence Cange Balance      Providence Cange Balance      Providence Cange Balance      Providence      Providence	

- Browse all updated roadmap items
- Keep submitting your feedback and new ideas
- Explore existing and some new voting items

SAP TRANSFORMATION EXCELLENCE SUMMITS

## Where Business Transformation Gets Real







